International Journal of Plant & Soil Science



34(22): 317-327, 2022; Article no.IJPSS.90445 ISSN: 2320-7035

Effect of Soil Application and Foliar Spray of Sulphur Nutrition on Growth and Yield of Black Gram (*Vigna mungo* L.)

G. Asha Selvi^{a*o}, N. Tamilselvan^{b#}, S. Avudaithai^{c†} and S. Nithila^{b‡}

^a Department of Agronomy, Anbil Dharmalingam Agricultural College and Research Institute, Tamil Nadu Agricultural University, Trichy, India. ^b ICAR-KVK, Sirugamani, Trichy, India. ^c Department of Agronomy, ADAC and RI, Trichy, India.

Authors' contributions

This work was carried out in collaboration among all authors. All authors read and approved the final manuscript.

Article Information

DOI: 10.9734/IJPSS/2022/v34i2231382

Open Peer Review History:

This journal follows the Advanced Open Peer Review policy. Identity of the Reviewers, Editor(s) and additional Reviewers, peer review comments, different versions of the manuscript, comments of the editors, etc are available here: https://www.sdiarticle5.com/review-history/90445

Original Research Article

Received 07 June 2022 Accepted 02 August 2022 Published 05 August 2022

ABSTRACT

Aim: To study the effect of soil application and foliar spray of sulphur nutrient application in growth and development of black gram cultivation.

Study Design: The Factorial Randomized Block Design (FRBD) was used. The treatments of soil application of sulphur *viz.*, No basal, Gypsum @ 25 kg ha⁻¹, SOB @ 2 kg ha⁻¹ as basal and foliar spray *viz.*, No spray, pulse wonder @ 5 kg ha⁻¹ on 30 DAS, K_2SO_4 @ 1% on 45 DAS, pulse wonder @ 5 kg ha⁻¹ on 30 DAS + K_2SO_4 @ 1% on 45 DAS were used.

Place and Duration of Study: This research trail was conducted during the Winter season (February – May) of 2022 at ICAR - Krishi Vigyan Kendra, Sirugamani, Trichy, Tamil Nadu, India.

Methodology: The study consisted of 12 combination of treatments in FRBD which was replicated thrice. The black gram (Var. Vamban 8) was used for this study. The observations were recorded during the different phases of growth at regular intervals.

Results: The experimental results revealed that the interaction effect of application of gypsum as basal along with foliar spray of pulse wonder + K_2SO_4 found to be superior and recorded significantly higher growth, yield and quality parameters *viz.*, plant height, number of branches plant⁻¹, dry matter accumulation, SPAD value at 20 DAS, 40 DAS and 60 DAS number of pods

[©]PG (Agronomy) Scholar;

[#]Professor (Agronomy) and Head;

[†]Professor and Head (Agronomy);

[‡]Assistant professor (Crop Physiology);

^{*}Corresponding author: E-mail: asha30122020@gmail.com, ashaselvi1999@gmail.com;

plant⁻¹, number of seed pod⁻¹, pod length, pod weight and sulphur content in seed. Gypsum as basal application along with foliar spray of pulse wonder + K_2SO_4 proved to be the best and increased the grain yield of 30% over the no basal application and no foliar spray. Thus application of gypsum @ 25 kg ha⁻¹ as basal and foliar spray of pulse wonder @ 5 kg ha⁻¹ on 30 DAS + K_2SO_4 @ 1% on 45 DAS could be recommended for improving the productivity of black gram.

Keywords: Gypsum; Sulphur Oxidizing Bacteria (SOB); pulse wonder; potassium sulphate (K₂SO₄) and black gram (Var. Vamban 8).

1. INTRODUCTION

In India, pulses have generally known as the only source of protein for the underprivileged [1]. They play a vital part in ensuring that people's diets have a well-balanced protein component. Worldwide, India is the largest importer of pulses, accounting for 34% of the world's food use and the foremost country for pulse cultivation, contributing 25% to global supply and 27% to consumption, respectively. Indian Council of Medical Research (ICMR) recommends 47.9 g of pulses per person per day in 2020 in contrast to the World Health Organization (WHO) standard of 80 g per day.

Black gram (Vigna mungo) is among India's most extensively grown pulse crops. In southern states like Tamil Nadu, Andhra Pradesh and Karnataka black gram is mostly grown and relished. It is a significant crop due to the many advantages, including enhancing soil fertility through biological nitrogen fixation and serving as vital sources of protein. A suitable fertilization schedule is necessary to increase black gram productivity. Inadequate nutrient delivery has a detrimental effect on the production of black gram, health of the soil and even farmer profits. Considering that black gram has a shorter growth season than other pulses, it needs more calcium, magnesium and sulphur out of these 16 essential components [2]. Sulphur is the second-most essential nutrient for pulses after phosphorus. Nowadays, it is well acknowledged that, in addition to primary nutrients, secondary nutrient in particular, sulphur plays a significant role in enhancing pulse productivity The [3]. International Plant Nutrition Institute has stated that there is a nutrient crisis in Indian soils and has also determined that without nutrient recycling, Indian agriculture nutrient balance sheet is likely to remain negative. Additionally, the persistent degradation of physical, chemical, and biological qualities of soil encouraged secondary and micronutrient shortages, which precludes farmers from introducing pulse crops even in typical pulse producing tracts. The

majority of soils worldwide are currently deficient in sulfur because of several causes, such as the use of sulphur-free fertilizer, intensive farming using high-yielding cultivars and extremely low sulphur returns with organic manures [4].

Black gram production is aided by sulphur treatment, which also promotes grain quality. As a component of the amino acids Cysteine, cystine and methionine, sulphur has a significant impact on the synthesis of proteins by pulses. Sulphur fertilizer interacts with other fertilizer constituents to promote nutrient uptake. particularly nitrogen and to enhance fertilizer efficiency while enhancing crop quality and yield [5]. In leguminous plants, sulphur also facilitates nodulation and nitrogen fixation. Application of sulphur at different stages of crop growth improves the concentration as well as total uptake of nitrogen, phosphorus, potassium, calcium, sulphur, zinc and boron [6]. Hence, it is not necessary to apply sulphur every season. In order to increase the production of black gram, it is necessary to maximize the availability of sulphur in the suitable amounts, at the appropriate times and in the appropriate proportions. Keeping in view the importance of sulphur nutrition, an investigation has been carried out to assess the effects of sulphur nutrition for higher growth and yield in black gram.

2. MATERIALS AND METHODS

A field trial was carried out to examine the effects of sulphur nutrition on the yield and quality of black gram (Vigna mungo L. var. Vamban 8) during Winter season of 2022 (Feb-May) at the ICAR-Krishi Vigyan Kendra in Sirugamani, Trichy. It is placed in the Cauvery Delta Zone of the state of Tamil Nadu at 10°45' N latitude and 78°36' E longitude at an elevation of 85 meters above mean sea level and it receives a mean annual rainfall of 818 mm. During the time when the crop was being produced a maximum minimum 36.3°C and а temperature of temperature of 23.0°C were recorded. Before laying out the experiment, composite soil samples from 0 to 30 cm depth were taken from the location and examined for a series of physical and chemical characteristics. The textural class of soil was silty clay loam and initial soil status was pH 7.22, Electrical Conductivity (1.63 dSm⁻¹), low in organic carbon (0.18 %), available nitrogen (87 kg ha⁻¹), available phosphorus (7.8 kg ha⁻¹), medium in available potassium (165 kg ha⁻¹) and low in available sulphur (4.7 kg ha⁻¹).

The treatments comprised three levels of soil application of sulphur (No basal, Gypsum @ 25 kg ha⁻¹, SOB @ 2 kg ha⁻¹) and four levels of foliar spray (No spray, pulse wonder @ 5 kg ha⁻¹ on 30 DAS, K₂SO₄ @ 1% on 45 DAS, pulse wonder @ 5 kg ha⁻¹on 30 DAS + K_2SO_4 @ 1% on 45 DAS) thereby, making twelve treatment combinations. The experiment consisted of three replications with a factorial randomized block design which was performed by using the Vamban (Bg) 8 variety. NPK ha⁻¹ was given in the prescribed dose of 25:50:25. When the seeds were sown, the fertilizers were evenly distributed to each plot. Gypsum and SOB were applied as a basal soil treatment at the time of sowing. On 30 and 45 DAS, according to the treatment plan, TNAU Pulse Wonder and potassium sulphate were supplied by a foliar spray.

The data was collected at three different phases of growth, comprising 20 DAS, 40 DAS and 60 DAS. The measurements of growth characteristics, such as plant height, branch count plant¹ and dry matter accumulation (kg ha¹) along with physiological parameter of Soil Plant Analysis Development (SPAD) value were undertaken. The yield characteristics of grain and haulm yield (kg ha⁻¹), number of pod plant⁻¹, number of seed pod⁻¹, pod length and pod weight were taken into account. According to the methodology outlined by Gomez and Gomez [7], the crop data that were observed were statistically examined by using analysis of variance (ANOVA). Where the treatments were significant, critical differences were calculated at a 5% probability level. Non-significant treatment differences were indicated by NS (Table 1c).

3. RESULTS AND DISCUSSION

3.1 Growth and Physiological Parameters

Application of sulphur to the soil and foliar spray has a substantial impact on the growth parameters and physiological parameter of black

gram. The observation on growth character and physiological parameter was taken on 20 DAS. 40 DAS and 60 DAS (Table 1). The results revealed the taller plant height (28.2 cm) and better SPAD value (40.6) under application of gypsum as basal followed by SOB. Among the foliar spray, pulse wonder + K₂SO₄ attained a maximum number of branches plant⁻¹ (5.63) and dry matter accumulation (1688 kg ha⁻¹) over the no spray. Similarly in interaction a maximum of plant height (22.4 cm. 33.6 cm and 41.9 cm). number of branches $plant^{-1}$ (4.5, 6.2 and 8.8), dry matter accumulation (850 kg ha⁻¹, 1925 kg ha⁻¹ and 2845 kg ha⁻¹) and SPAD meter (44.6, 48.7 and 44.5) as observed on 20 DAS, 40 DAS and 60 DAS could be proved from plot receiving soil application of gypsum and foliar spray of pulse wonder + K_2SO_4 respectively, while minimum of growth and physiological parameter were recorded from a plot receiving no basal and no spray (Table 1a-1e). However, it was on par with soil application of gypsum + foliar spray of K₂SO₄ and soil application of SOB + foliar spray of pulse wonder.

The plant height and number of branches plant⁻¹ could be more because of the established role that sulphur plays in promoting cell division, the process of photosynthesis, and the creation of chlorophyll. Similar findings were reported by Mir et al., [8] and Sivakumar et al., [9]. It also encourages the development of the plant root nodules, which make more sulphur available during the vegetative growth cycle. These findings were well supported by the work of Yadav [10] and Srivastava et al., [11].

Sulphur also determines the quantity of dry matter in black gram by facilitating the development of chloroplast protein, which increases photosynthetic efficiency and consequently, increases dry matter production per plant. Nitrogen helps to maintain increased auxin levels, which accounts for the considerable rise in drv matter accumulation. The findings in the present study are in conformity with Sangeetha et al., [12] and Meshram et al., [13]. Sulphur nutrient intake was facilitated, which enhanced the photosynthesis due to an increase in chlorophyll content and promoted plant growth and other determined characteristics of black gram. The result had concurrence with findings of Brahim et al., [14] and Jaiswal et al., [15].

3.2 Yield Attributes and Quality

Significantly higher number of pods plant⁻¹ (39.1), seeds pod⁻¹ (6.60), pod length (5.58 cm), pod

Treatments	Plant	Height (cm)		No. of	branch	es plant	-1	DMP ((kg ha ⁻¹)			SPAD	value		
Soil	20	40	60	Mean	20	40	60	Mean	20	40 DAS	60	Mean	20	40	60	Mean
Application	DAS	DAS	DAS		DAS	DAS	DAS		DAS		DAS		DAS	DAS	DAS	
No Basal	11.3	20.3	26.0	19.2	2.1	3.0	4.1	3.07	602	1173	1706	1160	31.9	30.2	28.3	30.1
Gypsum	18.5	29.3	36.8	28.2	3.7	5.2	7.2	5.37	763	1688	2464	1638	42.7	41.3	39.7	41.2
SOB	17.3	27.3	34.9	26.5	3.4	4.8	6.6	4.93	724	1558	2316	1532	40.3	38.8	36.8	38.6
SEd	0.35	0.57	0.82		0.07	0.12	0.17		22	31	43		0.63	0.59	0.46	
CD (P=0.05)	0.73	1.19	1.72		0.15	0.24	0.35		45	65	90		1.31	1.23	0.95	
Foliar Spray																
No Spray	11.8	20.9	26.7	19.8	2.2	3.2	4.3	3.23	604	1202	1751	1186	32.5	30.8	28.9	30.7
Pulse	16.6	26.0	33.7	25.4	3.2	4.5	6.2	4.63	714	1509	2212	1478	38.9	37.9	35.9	37.6
Wonder																
K ₂ SO4	14.8	25.5	32.1	24.1	2.9	4.2	5.8	4.30	683	1448	2135	1422	37.6	36.1	34.5	36.1
Pulse	19.6	30.3	37.8	29.2	3.9	5.4	7.6	5.63	782	1732	2550	1688	44.2	42.4	40.4	42.3
Wonder +																
K ₂ SO4																
SĒd	0.41	0.66	0.96		0.08	0.13	0.19		25	36	50		0.72	0.68	0.53	
CD (P=0.05)	0.85	1.37	1.98		0.17	0.28	0.40		52	75	104		1.51	1.42	1.10	

Table 1. Effect of soil application and foliar spray of sulphur nutrients on growth and physiological parameters of black gram

*(SOB – Sulphur oxidizing bacteria, DAS – Days After Sowing, DMP – Dry Matter Production, SPAD – Soil Plant Analysis Development, SEd – Standard deviation, CD – Critical difference)

Table 1a. Interaction effect of soil application and foliar spray of sulphur nutrients on plant height (cm) of black gram

Treatment			20 DA	S				40 DA	S		60 DAS				
	F ₁	F ₂	F ₃	F ₄	Mean	F ₁	F ₂	F ₃	F ₄	Mean	F ₁	F ₂	F ₃	F ₄	Mean
S ₁	8.70	11.3	10	15.3	11.3	17.1	20.4	18.7	25.1	20.3	22.9	26.2	23.3	31.4	26.0
S ₂	14.0	19.7	17.9	22.4	18.5	23.5	29.3	30.9	33.6	29.3	29.5	38.5	37.4	41.9	36.8
S ₃	12.7	18.8	16.6	21.1	17.3	22.0	28.4	26.8	32.1	27.3	27.5	36.4	35.6	40.0	34.9
Mean	11.8	16.6	14.8	19.6	15.7	20.9	26.0	25.5	30.3	25.7	26.7	33.7	32.1	37.8	32.6
SEd	0.71					1.15					1.66				
CD (P=0.05)	1.47					2.38					3.44				

Treatment		20 DAS						40 C	DAS	60 DAS					
	F ₁	F ₂	F ₃	F ₄	Mean	F ₁	F ₂	F ₃	F ₄	Mean	F ₁	F ₂	F ₃	F ₄	Mean
S ₁	1.4	2.1	1.7	3.1	2.1	2.2	3.0	2.6	4.3	3.0	3	4	3.5	5.8	4.1
S ₂	2.8	3.9	3.7	4.5	3.7	3.9	5.4	5.3	6.2	5.2	5.2	7.6	7.3	8.8	7.2
$\overline{S_3}$	2.5	3.6	3.4	4.2	3.4	3.4	5.1	4.7	5.8	4.8	4.8	7	6.4	8.2	6.6
Mean	2.2	3.2	2.9	3.9	3.1	3.2	4.5	4.2	5.4	4.3	4.3	6.2	5.8	7.6	6
SEd	0.15					0.23					0.34				
CD (P=0.05)	0.3					0.48					0.7				

Table 1b. Interaction effect of soil application and foliar spray of sulphur nutrients on number of branches plant¹ of black gram

(Composition: S₁- No basal, S₂- Gypsum, S₃-SOB & F₁- No spray, F₂- Pulse wonder, F₃- K₂SO₄, F₄- Pulse wonder + K₂SO₄) (Treatment combinations: S₁F₁- No basal + No spray, S₁F₂ - No basal + Foliar spray of Pulse wonder @ 5 kg ha⁻¹ on 30 DAS, S₁F₃ - No basal + Foliar spray of K₂SO₄ @ 1% on 45 DAS, S₁F₄ - No basal + Foliar spray of Pulse wonder @ 5 kg ha⁻¹ on 30 DAS + Foliar spray of K₂SO₄ @ 1% on 45 DAS, S₁F₄ - No basal + Foliar spray of Gypsum @ 25 kg ha⁻¹ + No spray, S₂F₂ - Soil application of Gypsum @ 25 kg ha⁻¹ + Foliar spray of Pulse wonder @ 5 kg ha⁻¹ on 30 DAS, S₂F₃ - Soil application of Gypsum @ 25 kg ha⁻¹ + Foliar spray of Pulse wonder @ 5 kg ha⁻¹ + Foliar spray of Pulse wonder @ 5 kg ha⁻¹ + Foliar spray of Pulse wonder @ 5 kg ha⁻¹ + Foliar spray of Pulse wonder @ 5 kg ha⁻¹ + Foliar spray of S₂F₄ - Soil application of Gypsum @ 25 kg ha⁻¹ + Foliar spray of Pulse wonder @ 5 kg ha⁻¹ + Foliar spray of Pulse wonder @ 5 kg ha⁻¹ + Foliar spray of Pulse wonder @ 5 kg ha⁻¹ + Foliar spray of S₂F₄ - Soil application of Gypsum @ 25 kg ha⁻¹ + Foliar spray of Pulse wonder @ 5 kg ha⁻¹ + Foliar spray of S₂F₄ - Soil application of SOB @ 2 kg ha⁻¹ + Foliar spray of Pulse wonder @ 5 kg ha⁻¹ on 30 DAS + Foliar spray of K₂SO₄ @ 1% on 45 DAS, S₃F₁ - Soil application of SOB @ 2 kg ha⁻¹ + Foliar spray of Pulse wonder @ 5 kg ha⁻¹ on 30 DAS, S₃F₃ - Soil application of SOB @ 2 kg ha⁻¹ + Foliar spray of Pulse wonder @ 5 kg ha⁻¹ on 30 DAS, S₃F₃ - Soil application of SOB @ 2 kg ha⁻¹ + Foliar spray of Pulse wonder @ 5 kg ha⁻¹ on 30 DAS, S₃F₃ - Soil application of SOB @ 2 kg ha⁻¹ + Foliar spray of Pulse wonder @ 5 kg ha⁻¹ on 30 DAS + Foliar spray of K₂SO₄ @ 1% on 45 DAS, S₃F₄ - Soil application of SOB @ 2 kg ha⁻¹ + Foliar spray of Pulse wonder @ 5 kg ha⁻¹ on 30 DAS + Foliar spray of K₂SO₄ @ 1% on 45 DAS)

Table 1c. Interaction effect of soil application and foliar spray of sulphur nutrients on dry matter production of black gra	am
------------------------------------------------------------------------------------------------------------------------------	----

Treatment			20 D/	AS				40 DAS	5			60 DAS					
	F ₁	F ₂	F ₃	F_4	Mean	F ₁	F ₂	F ₃	F_4	Mean	F ₁	F ₂	F ₃	F ₄	Mean		
S ₁	549	600	575	685	602	1101	1168	1082	1432	1173	1465	1699	1568	2091	1706		
S ₂	650	785	764	850	763	1338	1746	1741	1925	1688	1960	2581	2472	2845	2464		
S_3	614	759	712	809	724	1256	1613	1522	1840	1558	1828	2356	2365	2714	2316		
Mean	604	714	683	782	696	1202	1509	1448	1732	1473	1751	2212	2135	2550	2162		
SEd	44					60					87						
CD (P=0.05)	NS					130					180						

Treatment			20 DA	S				40 DA	S		60 DAS				
	F ₁	F ₂	F ₃	F ₄	Mean	F ₁	F ₂	F ₃	F ₄	Mean	F ₁	F ₂	F ₃	F ₄	Mean
S ₁	28.5	31.9	30.2	37.1	31.9	26.1	30.2	28.2	36.4	30.2	24.2	27.6	27.1	34.4	28.3
S ₂	35.3	44.3	42.5	48.7	42.7	34.1	42.9	41.8	46.3	41.3	32.5	41.7	40.4	44.5	39.7
S ₃	33.5	40.7	40.1	46.8	40.3	32.1	40.5	38.4	44.5	38.8	30.2	38.6	36.1	42.3	36.8
Mean	32.5	38.9	37.6	44.2	38.3	30.8	37.9	36.1	42.4	36.8	28.9	35.9	34.5	40.4	34.9
SEd	1.26					1.18					0.92				
CD (P=0.05)	2.62					2.46					1.91				

Table 1d. Interaction effect of soil application and foliar spray of sulphur nutrients on SPAD meter reading of black gram

Table 2. Effect of soil application and foliar spray of sulphur nutrients on yield attributes and quality of black gram

Treatments	No. of pod plant ⁻¹	No. of seed pod ⁻¹	Pod length (cm)	Pod weight (g)	Sulphur content (%)
Soil Application		•			
No Basal	24.7	4.29	3.72	0.38	0.15
Gypsum	39.1	6.6	5.58	0.59	0.21
SOB	35.8	6.11	5.17	0.54	0.19
SEd	0.75	0.13	0.08	0.01	0.003
CD (P=0.05)	1.55	0.27	0.17	0.02	0.006
Foliar Spray					
No Spray	25.7	4.42	3.83	0.39	0.15
Pulse Wonder	34.4	5.89	5.01	0.52	0.19
K ₂ SO4	32.2	5.51	4.67	0.49	0.18
Pulse Wonder + K ₂ SO4	40.8	6.85	5.79	0.62	0.22
SEd	0.86	0.15	0.09	0.01	0.003
CD (P=0.05)	1.79	0.31	0.19	0.03	0.007

Treatments	Ν	o. of p	od pla	nt ⁻¹	N	lo. of s	eed po	od⁻¹	Pod length (cm)			Pod weight (g)				Sulphur content (%)				
	S1	S2	S3	Mean	S1	S2	S3	Mean	S1	S2	S3	Mean	S1	S2	S3	Mean	S1	S2	S3	Mean
F1	19.7	29.8	27.2	25.7	3.45	5.12	4.70	4.42	3.04	4.39	4.07	3.83	0.30	0.46	0.42	0.39	0.13	0.16	0.15	0.15
F2	24.6	41.2	37.4	34.4	4.29	7.02	6.37	5.89	3.73	5.86	5.43	5.01	0.38	0.61	0.57	0.52	0.15	0.22	0.21	0.19
F3	22.1	39.3	35.0	32.2	3.87	6.69	5.95	5.51	3.38	5.59	5.03	4.67	0.34	0.59	0.54	0.49	0.14	0.21	0.19	0.18
F4	32.4	46.2	43.7	40.8	5.54	7.52	7.43	6.85	4.71	6.49	6.17	5.79	0.50	0.69	0.65	0.62	0.18	0.24	0.23	0.22
Mean	24.7	39.1	35.8	33.2	4.29	6.60	6.11	5.67	3.72	5.58	5.17	4.82	0.38	0.59	0.55	0.50	0.15	0.21	0.19	0.18
SEd	1.49				0.26				0.16				0.02				0.006	i		
CD	3.09				0.54				0.34				0.04				0.012			
(P=0.05)																				

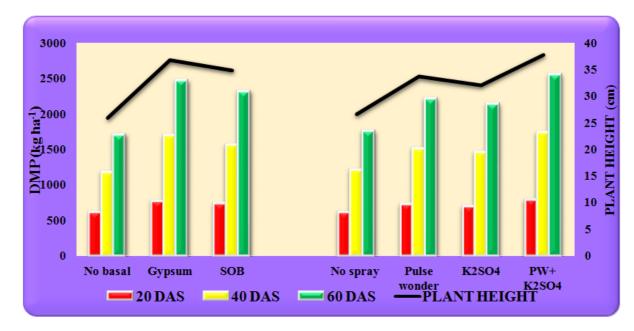
Table 2a. Interaction effect of soil application and foliar spray of sulphur nutrients on yield attributes and quality of black gram

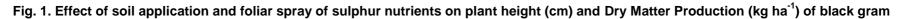
Table 3. Effect of soil application and foliar spray of sulphur nutrients on yield of black gram

Treatments	Grain yield (kg ha ⁻¹)	Haulm yield (kg ha ⁻¹)	
Soil Application			
No Basal	627	1358	
Gypsum	848	1729	
SOB	798	1626	
SEd	15.68	29.74	
CD (P=0.05)	32.51	61.68	
Foliar Spray			
No Spray	633	1357	
Pulse Wonder	774	1609	
K ₂ SO4	746	1522	
Pulse Wonder + K ₂ SO4	878	1796	
SEd	18.10	34.34	
CD (P=0.05)	37.54	59.48	

Treatments		Gra	in yield (kg h	na⁻¹)		Haulm yield (kg ha ⁻¹)						
	S 1	S2	S3	Mean	S1	S2	S3	Mean				
F1	561	693	645	633	1207	1468	1396	1357				
F2	612	873	836	774	1345	1785	1698	1609				
F3	592	856	789	746	1235	1762	1569	1522				
F4	741	971	921	878	1644	1902	1842	1796				
Mean	627	848	798	757	1358	1729	1626	1571				
SEd	31.35				59.48							
CD (P=0.05)	65.02				123.36							

Table 3a. Interaction effect of soil application and foliar spray of sulphur nutrients on yield of black gram





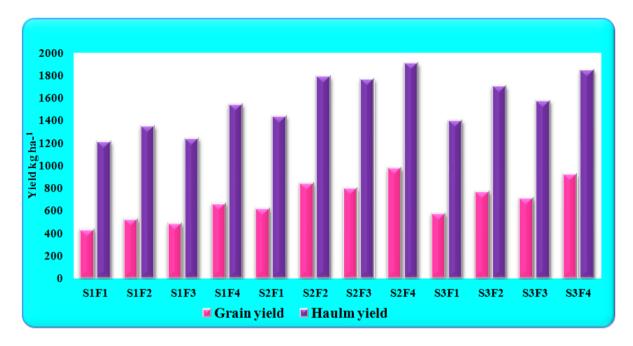


Fig. 2. Interaction effect of soil application and foliar spray of sulphur nutrients on yield (kg ha⁻¹) of black gram

weight (0.59 g) and sulphur content in seeds (0.21%) were registered under soil application of gypsum followed by SOB application (Table 2). Foliar spray of pulse wonder + K₂SO₄ registered significantly higher number of pods $plant^{-1}$ (40.8), seeds pod^{-1} (6.85), pod length (5.79 cm), pod weight (0.62 g) and sulphur content in seeds (0.22%) compared to other application (Table 2). The interaction between sulphur nutrition of soil application and foliar spray differed significantly and highest number of pods plant⁻¹ (46.2), seeds pod^{-1} (7.58), pod length (6.49 cm), pod weight (0.69 g) and sulphur content in seeds (0.24%) was found superior under soil application of gypsum and foliar spray of pulse wonder + K₂SO₄ (Table 2b). The latter treatment was on par with number of pods plant¹ (39.3), seeds pod⁻¹ (5.59), pod length (8.0 cm), pod weight (0.59) and sulphur content in seeds (0.21%) on soil application of gypsum + foliar spray of K₂SO₄ and soil application of SOB + foliar spray of pulse wonder (Table 2a).

This might be due to more availability of sulphur in both vegetative and reproductive stages. The importance of sulphur in vegetative structures and strong sink strength through the development of reproductive structures and the synthesis of assimilates, activation of enzymes to fill economically significant sinks was the reason for its influence on yield attributes. Higher sulphur content in grain with fertilizer application may result from greater nutrient uptake as the amount of nutrients in the soil increased. Similar outcomes were found by Singh and Yadav [16], Dey et al., [17] and Jamal et al., [18].

3.3 Yield

The higher grain yield (848 kg ha⁻¹) and haulm yield (1821 kg ha⁻¹) were obtained in soil application of gypsum followed by SOB application. Lower grain (627 kg ha⁻¹) and haulm yield (1358 kg ha⁻¹) were registered under no basal (Table 3). Among the foliar spray, pulse wonder + K_2SO_4 recorded significantly higher grain yield (878 kg ha⁻¹) and haulm yield (1796 kg ha⁻¹) compared to no spray (Table 3). The interaction of sulphur nutrition on soil and foliar spray revealed that gypsum and pulse wonder + K₂SO₄ recorded significantly higher grain (971 kg ha⁻¹) and haulm yield (1902 kg ha⁻¹). Soil application of gypsum + foliar spray of K₂SO₄ recorded grain (792 kg ha⁻¹) and haulm yield (1762 kg ha⁻¹) and was on par with soil application of SOB + foliar spray of pulse wonder (Table 3a). The higher seed yield was observed in combined application of sulphur nutrition on soil and foliar spray which was significantly 30% superior over control.

Sulphur sources may have been used to distribute S, which may have enhanced yield characteristics and total biomass, leading to an

increase in seed yield. These findings were well supported by the work of Gosh and Joseph [19], Geetha et al., [20] and Tripathi et al., [21]. Straw yield was raised by sulphur increased availability, better nutritional environment, higher accumulation of dry matter, and related effects on growth parameters. These findings are in accordance with those of Sandeep and Singh [22], Muniyasamy et al., [23] and Maleki et al., [24].

4. CONCLUSION

From this study, it has been concluded that soil application of gypsum @ 25 kg ha⁻¹ on basal and foliar spray of pulse wonder @ 5 kg ha⁻¹ on 30 DAS + potassium sulphate at 1% on 45 DAS and soil application of sulphur oxidizing bacteria @ 2 kg ha⁻¹ on basal and foliar spray of pulse wonder @ 5 kg ha⁻¹ on 30 DAS + potassium sulphate at 1% on 45 DAS could be considered as suitable sulphur nutrition and increase the grain yield of 30% over the no basal application and no foliar spray. And due to persistent release of available S and its increased uptake led to successful assimilation partitioning of photosynthates from source to sink in the post-flowering period and resulted higher growth, seed yield and guality of black gram.

COMPETING INTERESTS

Authors have declared that no competing interests exist.

REFERENCES

- Prajapati JP, Kumar S, Singh RP, Kushwaha IK, Yadav PK. Effect of phosphorus and sulfur on growth, yield attributes and yield of green gram (*Vigna* radiata L.). Environ Ecol. 2013;31(4A):1977-9.
- Lakshmi EJ, Rameshbabu PV, Reddy GP, Umamaheswari P, Kumar Reddy AP. Effect of foliar application of secondary nutrients and zinc on growth and yield of black gram. Int J Chem Stud. 2017;5(6):944-7.
- Girish T. Influence of sulphur and foliar spray of nutrients on yield of black gram. An Int Q J Environ Sci. 2015;VII:325-9.
- 4. Jamal A, Moon Y-S, Abdin MZ. Sulphur-a general overview and interaction with nitrogen. Aust J Crop Sci. 2010;4(7): 523-9.

- Tandon HLS, Messick DL. Practical sulfur guide (revised). Washington: Sulfur Institute, DC pp20; 2007.
- Patil SC, Jagtap DN, Bhale VM. Effect of phosphorus and sulphur on growth and yield of moongbean. Int J Agric Sci. 2011;7(2):348-51.
- 7. Gomez KA, Gomez AA. Statistical procedures for agricultural research. John wiley & sons; 1984.
- Mir AH, Lal SB, Salmani M, Abid M, Khan I. Growth, yield and nutrient content of blackgram (*Vigna mungo*) as influenced by levels of phosphorus, sulphur and phosphorus solubilizing bacteria. SAARC J Agric. 2013;11(1):1-6. DOI: 10.3329/sja.v11i1.18370.
- Sivakumar C, Krishnaveni A, Pandiyan M, Tamilselvan N. Foliar application of different phosphorus sources for transplanted irrigated pigeonpea [Cajanus cajan (L.)] in north western zone of Tamil Nadu. Legume Res Int J. 2021;1(Of):4. DOI: 10.18805/LR-4260.
- Yadav SS. Growth and yield of greengram (Vigna radiata L.) as influenced by phosphorus and sulphur fertilization. Haryana J Agron. 2004;20(1):10.
- Srivastava AK, Tripathi PN, Singh AK, Singh R. Effect of rhizobium inoculation, sulphur, and zinc levels on growth, yield, nutrient uptake and quality of summer, greengram (*Phaseolus radiates* L.). Int J Agric Sci. 2006;2(1):190-2.
- Sangeetha SP, Balakrishnan A, Bhuvaneswari J. Organic nutrient sources on growth and yield of rice. Madras Agric J. 2010;97(7/9):251-3.
- 13. Meshram MR, Dwivedi SK, Ransing DM, Pandey P. Response of customized fertilizer on productivity, nutrient uptake and energy use of rice (*Oryza sativa* L.). The Ecoscan. 2015;9:373-6.
- Sahar B, Anne N, Matthias P, Daniel N, Heinrich S. Effect of combined fertilization with rock phosphate and elemental sulphur on yield and nutrient uptake of soybean. Plant Soil Environ. 2017;63(2):89-95. DOI: 10.17221/22/2017-PSE.
- Jaiswal JS, Kashyap K, Bharve V. Response of black gram (Vigna mungo L.) to graded doses of sulphur under rainfed conditions. J Pharmacogn Phytochem. 2019;2:124-7.
- 16. Singh U, Yadav DS. Response of greengram to sulphur and zinc. Annals Agric Res. 2004;25(3):463-4.

- Dey SK, Singh V, Tiwari D. Effect of phosphorus and sulphur on the growth and yield of summer Mungbean (*Vigna radiata* L.). The Pharm Innov J. 2021;10(8):1442-5.
- Jamal A, Fazli IS, Ahmad S, Abdin MZ, Yun SJ. Effect of sulphur and nitrogen application on growth characteristics, seed and oil yields of soybean cultivars. Korean J Crop Sci. 2005;50(5):340-5.
- Ghosh MK, Joseph SA. Influence of biofertilizers, foliar application of DAP and sulphur sources on yield and yield attributes of summer green gram (Vigna radiata L. Wilczek). Legume Res. 2008;31(3):232-3.
- 20. Geetha S, Aruna S, Kumar M, Govindaswamy M. Yield and Quality of Soybean as Influenced by the Application of sulphur as elemental sulphur. Ecological studies. New Horiz. 2005;278.
- 21. Tripathi PK, Singh MK, Singh JP, Nath Singh O. Effect of rhizobial strains and

sulphur nutrition on mungbean (*Vigna radiata* (l.) wilczek) cultivars under dryland agro-ecosystem of Indo-Gangetic plain. Afr J Agric Res. 2012;7(1):34-42.

- 22. Sandeep K, Singh TB. Effect of varying levels of sulphur with and without Rhizobium on yield, quality and nutrient uptake of black gram. J Plant Sci Research. 2009;25(1):91-2.
- Muniswamy RS, Singh V, Mithare P. Response of nitrogen, sulphur and foliar application of zinc on yield and quality of greengram (Vigna radiata L.). J Pharmacogn Phytochem. 2018;7:517-22.
- Maleki S, Moghaddam AN, Sabbaghpour SH, Noorinia AA, Sabouri H. Effect of zeolite and potassium on some of characteristic and yield of chickpea (*Cicer arietinum* L.) in the different irrigation management. Iran J Pulses Res. 2018;9(2):114-25.

© 2022 Selvi et al.; This is an Open Access article distributed under the terms of the Creative Commons Attribution License (http://creativecommons.org/licenses/by/4.0), which permits unrestricted use, distribution, and reproduction in any medium, provided the original work is properly cited.

Peer-review history: The peer review history for this paper can be accessed here: https://www.sdiarticle5.com/review-history/90445