

## Asian Food Science Journal

10(2): 1-8, 2019; Article no.AFSJ.49540

ISSN: 2581-7752

# Physical and Mechanical Properties of Three Varieties of Mango

T. Osadare<sup>1\*</sup>, O. O. Koyenikan<sup>1</sup> and F. F. Akinola<sup>1</sup>

<sup>1</sup>Department of Agricultural and Bio-Environmental Engineering, The Federal Polytechnic, Ado-Ekiti, Ekiti State, Nigeria.

## Authors' contributions

This work was carried out in collaboration among all authors. Author TO designed the study, performed the statistical analysis, wrote the protocol and wrote the first draft of the manuscript. Authors TO and OOK managed the analyses of the study. Author FFA managed the literature searches. All authors read and approved the final manuscript.

## Article Information

DOI: 10.9734/AFSJ/2019/v10i230033

Editor(s)

(1) Dr. Olorunjuwon Omolaja Bello, Department of Biological Sciences, Wesley University Ondo, Nigeria. Reviewers:

(1) Liamngee Kator, Benue State University, Nigeria.

(2) Yongchun Zhu, Shenyang Normal University, China.

Complete Peer review History: <a href="http://www.sdiarticle3.com/review-history/49540">http://www.sdiarticle3.com/review-history/49540</a>

Original Research Article

Received 10 April 2019 Accepted 24 June 2019 Published 01 July 2019

## **ABSTRACT**

Physical properties of three varieties of mango were studied at 13.75% and 8.74% moisture content levels. Some selected properties such as geometric mean, arithmetic mean, angle of repose, sphericity and crushing force were determined. The average tri-axial dimensions of the seeds gave  $38.00 \pm 6.8$ ,  $42.23 \pm 4.12$ ,  $33.95 \pm 6.91$  as average major diameter;  $35.60 \pm 5.68$ ,  $39.18 \pm 3.95$ ,  $31.44 \pm 7.56$  as average intermediate diameter and  $24.76 \pm 5.2$ ,  $28.42 \pm 5.59$ ,  $23.08 \pm 3.67$  as average minor diameter for Kerosene, Sheri and Sugar mango respectively. The average sphericity of the three varieties of mango seed was 0.74, 0.77 and 0.67 while that of the angle of repose was 40.430, 08.030 and 09.760 for Kerosene, Sheri and Sugar mango respectively. The average crushing force determined using the universal testing machine gave 21.00 N, 10.58 N and 9.46 N for Kerosene, Sheri and Sugar mango respectively. Statistical analysis shows that there is a significant difference in the geometric mean between Kerosene mango and Sheri mango and no significant difference between Sheri mango and Sugar mango, while the average value of the calculated arithmetic mean was found to be statistically different within the three varieties but no significant difference in sphericity. Kerosene mango has the highest value for the angle of repose and crushing force.

<sup>\*</sup>Corresponding author: Email: topeosadare@yahoo.com;

Keywords: Size; sphericity; crushing force; angle of repose; kerosene mango; sheri mango; sugar mango.

## 1. INTRODUCTION

Mango (Mangifera indica L.) is a member of the family Anacardiaceae. It has become naturalized and adapted throughout the tropics and subtropics. There are over 500 classified mango varieties, some of them have evolved and have been described throughout the world. The genus of Mangifera consists of 69 species and mostly restricted to tropical Asia. The highest variety of mango occurs in Malaysia, particularly in the peninsular area and about 28 species are found in this region [1].

It is one of the most important tropical fruit in the world; it is greatly relished for its succulence, exotic flavour and delicious taste in most countries of the world. Apart from its delicacy, it is a nutritionally important fruit being a good source of vitamin A, B and C, and minerals [2]. Mango production in 2010 was 39 million tonnes (including mango stones and guava). Mango is seasonal fruit and about 20 percent of the fruits are processed for products such as puree, nectar, leather, canned slice and chutney, juices, ice cream, fruit bars, and pies. During the processing of ripe mango, its peel and seed are generated as a waste, which is approximately 40 - 50 % of the total fruit weight [3].

Mango seed is a single flat oblong seed that can be fibrous or hairy on the surface, depending on the variety. Inside the seed coat, 1-2 mm thick is a thin lining covering a single embryo, 4-7 cm long and 3-4 cm wide [4]. Mango seed consists of a hard coat enclosing the kernel called the Endocarp. The seed content of different varieties of mangoes ranges from 9% to 23% of the fruit weight [5] and the kernel content of the seed ranges from 45.7% to 72.8% [6].

Information on the physical properties of mango seed will help to know about their shape and size which will then be relevant in designing equipment for grading, sorting, cleaning, dehulling and packaging. The density with specific gravity is used for calculating thermal diffusivity in heat transfer and terminal velocity [7,8]. Mechanical properties describe the behavior of the material under applied forces. From the force-deformation curve, mechanical properties like rupture force and energy of the tested specimen can be obtained.

## 2. MATERIALS AND METHODS

# 2.1 Collection of Mango Fruits

Three varieties of mango fruits were purchased differently at different towns in Ekiti State. Kerosene mango from Omuo-Ekiti, Sheri mango from Oja-Oba, Ado-Ekiti and Sugar mango from Aba-Erinfun, Ado-Ekiti based on the availability of the seeds. The seeds were then peeled in order to reveal the seed. The seeds were sundried for 5 days to a moisture content of 10.12% to release the kernels for easy cracking and avoid breakage of the kernels.

## 2.2.1 Physical properties

## i. Determination of moisture content

After the removal of mango pulp with a knife, the seeds were weighed before sun-drying it. After sun-drying for between 3-6 days, the seeds were weighed using the digital electric weighing balance and their moisture content was taken. Results were obtained for twenty replicates and the average was recorded. The moisture content was then calculated using the formula.

Moisture content (M<sub>c</sub>) = 
$$\frac{W_2 - W_3}{W_3 - W_1} \times 100$$

 $W_1$  = Weight of container, (g)

W<sub>2</sub> = Weight of wet sample + container, (g)

W<sub>3</sub> = Weight of dry sample + container, (g)

# ii. Shape determination

The shape was determined by tracing the longitudinal and lateral cross-section of the kernel on cardboard and compared with the shapes listed on the charted standard, then descriptive terms were used to define the shape [9].

## iii. Size determination

Twenty (20) kernels were selected at random from both samples. The three principle diameters (axial dimension); major diameter (a), intermediate diameter (b) and minor diameter (c) were measured using Vernier caliper and the average was taken.

# iv. Geometric mean diameter

To determine the geometric mean diameter of the mango seed, spatial dimensions like length (L), breadth (B), thickness (T) was measured with the help of digital Vernier calipers. The geometric mean diameter (Dg) of samples was found using the following formula given by [10];

Geometric mean diameter (Dg) =  $(a \times b \times c)^{1/3}$ 

where,

a = Major Diameter

b = Intermediate Diameter and

c = Minor Diameter

#### v. Arithmetic Mean Diameter

The arithmetic mean diameter of the kernel was determined from the three-principle diameter using the relationship by [9]:

$$Da = \frac{(a+b+c)}{3}$$

where;

a = Major Diameter

b = Intermediate Diameter and

c = Minor Diameter

## vi. Surface area

The surface area was determined by using the following equation as cited by [11], [12]) and [13]:

Sa = 
$$\pi GMD^2$$

Where:

Sa = surface area (mm²) and GMD = geometric mean diameter (mm)

# vii. Sphericity

The sphericity of the kernel was calculated by using the following relationship [9]:

Sphericity 
$$(\Phi) = \frac{Dg}{a} \times 100$$
, (%)

where,

Dg = Geometric mean diameter (mm) a = major diameter

# viii. Density

The density of the kernel was determined using the ratio of weight to the volume

Where,

Density (
$$\rho$$
) =  $\frac{W}{V}$ 

Where,

W = Weight (g) Volume (cm<sup>3</sup>) and = (g/cm<sup>3</sup>)

# ix. Angle of repose

The angle of repose is the angle with the horizontal at which the material will stand when piled. The angle of repose is the angle made by mango seed with the horizontal wooden surface when piled from a known height with help of empty cylindrical cone of particular height and [14]. Mango seed sample was piled over a horizontal surface. The radius of the pile was calculated from the circumference of the pile and the height of the pile was determined. The angle of repose was calculated using for formula [15].

Angle of repose = 
$$tan^{-1} \frac{h}{r}$$

where,

h = height of piled, cm r = radius of the piles, cm

# 2.2.2 Mechanical properties

# Fracture force and strain at yield

A universal testing machine (Testometric M500-100AT) was used to obtain the fracture force of the kernel. The slots were screwed to compress the kernel placed between them. The counter reading was taken immediately the first cracking sound was heard. The strain at yield was also recorded during the test on the Universal Testing Machine. The deformation at yield was also recorded during the test on the Universal Testing Machine. Compressive strength was calculated by dividing the fracture force with the area in contact with the kernel [9].

## 2.3 Method of Data Analysis

Analysis of variance using SPSS was carried out to determine the level of significance between the geometric mean of the three varieties and between the arithmetic mean of the three varieties of mango.

### 3. RESULTS

The averages of the tri-axial dimensions major, intermediate and minor diameter of the seeds are given in Table 1. The result gave  $38.00 \pm 6.8$ ,

42.23  $\pm$  4.12, 33.95  $\pm$  6.91 as average major diameter; 35.60  $\pm$  5.68, 39.18  $\pm$  3.95, 31.44  $\pm$  7.56 as average intermediate diameter and 24.76  $\pm$  5.2, 28.42  $\pm$  5.59, 23.08  $\pm$  3.67 as the average minor diameter for Kerosene, Sheri and Sugar mango respectively. All dimensions are in millimeter (mm).

### 3.1 Geometric mean Diameter

The average geometric mean diameter of the three varieties of mango seed was 33.45 mm, 35.95 mm and 26.89 mm for Kerosene, Sheri and Sugar mango respectively.

The analysis carried out on the results shows that a highly significant difference was observed between the geometric mean of Kerosene mango and Sheri mango and between Sheri mango and Sugar mango while there is no significant difference between the geometric mean of Kerosene mango and Sugar mango at 5% level of significance.

## 3.2 Arithmetic Mean Diameter

The average arithmetic mean diameter of the three varieties of mango seed was 34.04 mm, 36.44 mm and 20.16 mm for Kerosene, Sheri and Sugar mango respectively.

The arithmetic mean of the three varieties was highly significant within each other 5% level of significance while for sphericity, there was no significant difference between any of the three varieties of mango at 5% level of significance.

# 3.3 Sphericity

The average sphericity of the three varieties of mango seed was 0.74, 0.77 and 0.67 for Kerosene, Sheri and Sugar mango respectively. The analysis carried out on sphericity shows that there was no significant difference between any of the three varieties of mango at 5% level of significance.

# 3.4 Angle of Repose

The angles of repose for the three varieties of mango seeds were 40.43°, 08.03° and 09.76° for Kerosene, Sheri and Sugar mangoes respectively. The result is shown in Table 2.

## 3.5 Moisture Content

Results showed the moisture content of Sheri mango, Sugar mango, and Kerosene mango was 6.43%, 11.9%, and 6.81% respectively. The three moisture content levels were observed to be the range at which the mango kernel can be extracted with the least percentage of crushing. Further decrease in the moisture content will make the kernel to be brittle, while a higher moisture level will make the kernel to stick to the shell, therefore, resulting in crushing if cracked.

# 3.6 Mechanical Properties of Mango Seed

Mechanical properties of mango seed such as compressive stress was calculated from Universal Testing Machine.

The angle of repose in Fig. 4 shows that kerosene mango has the highest value while that of Sheri and Sugar mango were closely related. A material with a high angle of repose such as Kerosene mango has the potential to backfill into the fill head and limit the amount of material that can be placed in the container, thus, this information is useful in handling, storage, and transportation of the three varieties of mango.

The crushing force of kerosene mango is also the highest as shown in Fig. 4 above while that of Sheri mango and Sugar mango are closely related, crushing force is essential when designing machine for processing the mango seeds for extraction of oil or in size reduction machines.

Table 1. Measured and calculated physical parameters of the three varieties of mango

Varieties of mango		Arithmetic mean (mm)	Average minor diameter (mm)	Average major diameter (mm)	Average intermediate diameter (mm)
Kerosene	33.45	34.04	24.76 ± 5.2	$38.00 \pm 6.8$	35.60 ± 5.68
Sheri	35.95	36.44	$28.42 \pm 5.59$	$42.23 \pm 4.12$	39.18 ± 3.95
Sugar	26.89	20.16	$23.08 \pm 3.67$	33.95 ± 6.91	31.44 ± 7.56

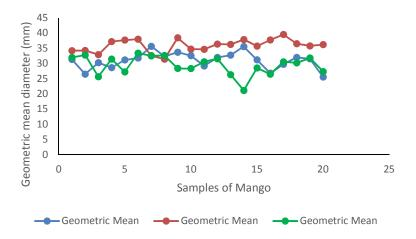


Fig. 1. Geometric mean comparison among the three varieties of mango

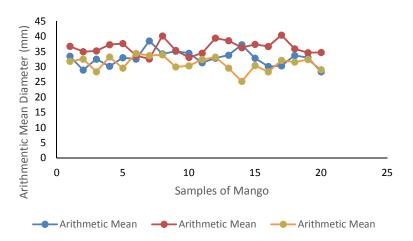


Fig. 2. Arithmetic mean comparison among the three varieties of mango

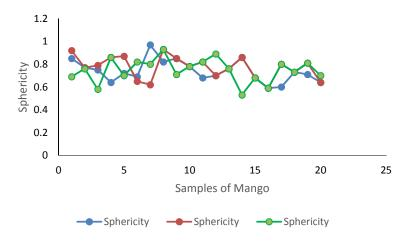


Fig. 3. Comparison of sphericity among the three varieties of mango

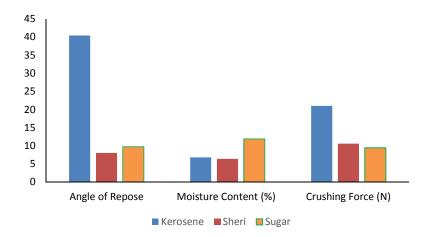


Fig. 4. Comparison of angle of repose and moisture content and crushing force among the three varieties of mango

Table 2. Determination of angle of repose

Varieties of mango	Tan⁻¹⊖	Θ (°)
Kerosene	0.852	40.43
Sheri	0.141	08.03
Sugar	0.172	09.76

Table 3. Moisture content of mango varieties

Varieties of mango	Moisture content (%)
Kerosene	6.81
Sheri	6.43
Sugar	11.9

Table 4. Crushing force of the mango varieties

Varieties of mango	Average crushing force (N)
Kerosene	21.00
Sheri	10.58
Sugar	9.46

# 4. DISCUSSION

The average major diameter of  $38.00 \pm 6.8$ ,  $42.23 \pm 4.12$ ,  $33.95 \pm 6.91$ ; average intermediate diameter of  $35.60 \pm 5.68$ ,  $39.18 \pm 3.95$ ,  $31.44 \pm 7.56$  and average minor diameter of  $24.76 \pm 5.2$ ,  $28.42 \pm 5.59$ ,  $23.08 \pm 3.67$  for Kerosene, Sheri and Sugar mango respectively is smaller than that reported by [16] for two varieties of wild fruit mango; *Irvingia gabonensis* and *wombolu* which had the major diameter as  $66.3 \pm 7.0$  mm, intermediate diameter as  $63.1 \pm 7.4$  mm and minor diameter as  $60.5 \pm 6.9$  mm for *Irvingia gabonensis* and  $61.3 \pm 4.8$  mm,  $55.1 \pm 3.9$  mm

and 48.9  $\pm$  4.1 mm as major, intermediate and minor diameter for *Irvingia wombolu* and also smaller than that reported by [17] for Madrazi Tota, Sharmai Falzi and Indian Lota varieties which had the major, intermediate and minor diameter as 150.53 mm, 70.23 mm and 60.16 mm for Madrazi Tota, 120.31 mm, 50.23 mm, 50.60 mm for Sharmai Falzi and 60.33 mm, 50.30 mm and 40.52 mm for Indian Lota. This indicates that these varieties are bigger in size than any of the varieties under this study.

The geometric mean diameter of 63.2 mm for *Irvingia gabonensis* and 55.0 mm for *Irvingia wombolu* is also higher than any of the varieties under this study indicating that the varieties under this study is much smaller in size due to the genetic makeup of individual variety and the influence of environmental factors.

The sphericity of *Irvingia gabonensis* and *Irvingia wombolu* reported by [16] which is 0.95 and 0.90 respectively is also higher than any of Kerosene, Sheri and Sugar mango which are 0.74, 0.77 and 0.67 respectively.

In the study conducted by [18] for some varieties of mango fruit; the highest fruit length was recorded in Mallika (120.5 mm) followed by Ambika (119.6 mm) and Pusa Arunima (118.8 mm). However, the mean value for fruit length ranged from 72.1 mm to 125.5 mm while the mean value for fruit width showed a range of 50.7 mm to 88.5 mm. These values however, are higher than the ones obtained in this study indicating that the varieties of mango in this study are smaller.

[19] reported the length of three varieties of mango; Nyala, Edelfursan and Kaboom as  $101 \pm 0.01$  mm,  $113 \pm 0.02$  mm and  $125 \pm 0.01$  mm respectively while the width are  $83 \pm 0.03$  mm,  $92 \pm 0.01$  mm and  $95 \pm 0.02$  mm respectively. These varieties are also bigger in size than the one under this study.

# 5. CONCLUSIONS

The average value of the calculated geometric mean is highly significant between Kerosene mango and Sheri mango and no significant difference between Sheri mango and Sugar mango.

The average value of the calculated arithmetic means was found to be statistically different within the three varieties but no significant difference in sphericity.

Kerosene mango has the highest value for the angle of repose and crushing force.

## 6. RECOMMENDATIONS

The information on the selected physical properties and mechanical properties should be followed when designing machine for planting, handling, transporting and processing the mango varieties.

# COMPETING INTEREST

Authors have declared that no competing interests exist.

## REFERENCES

- Karunanithi B, Bogeshwaran K, Tripuraneni M, Reddy SK. Extraction of mango seed oil from mango kernel. International Journal of Engineering Research and Development. 2015;11:32-41.
  - [e-ISSN: 2278-067X, p-ISSN: 2278-800X] Available:www.ijerd.com
- Bhatnagar HC, Subramanyam H. Some aspects of preservation, processing an export of mango and its products. Indian Food Packer. 2011;27(4):33-52.
- Ashoush, Gadallah. Utilization of mango peels and seed kernels powders as sources of phyto chemicals in biscuit. World Journal of Dairy & Food Science. 2011;6(1):35-42.

- Anonymous. Indian horticulture database: National horticulture board ministry of agriculture, the Government of India. 2013; 95-99.
- Palaniswamy KP, Muthukrishna CR, Shanmugavelu KG. Physicochemical characteristics of some varieties of mango. Indian Food Packer. 2012;28(5):12-18.
- 6. Hemavathy J, Prabhakar JV, Sen DP. Drying and storage behaviour of mango (*Mangifera indica*) seeds and composition of kernel fat. Asian Food Journal. 2011;4(2):59-65.
  - Available:http://faostst.fao.org
- Oh IH, Jo SH, Rhim KS. A new method of determining apparent density and void fraction in a tobacco column. Trans. of the ASAE. 2001;44(3):651-654.
- 8. Urena MO, Galvin MG, Teixeira AA. Measurement of aggregate true particle density to estimate grain moisture composition. Trans. of the ASAE. 2002;45(6):1925-1928.
- Sunmonu MO, Iyanda MO, Odewole MM, Moshood AN. Determination of some mechanical properties of almond seed related to design of food processing machines. Department of Agricultural and Biosystems Engineering, University of Ilorin, Nigeria. Nigerian Journal of Technological Development. 2015;12(1):22-26.
- Kacharu RP, Gupta RK, Alam A. Physicochemical constituents and engineering properties of food crops. Scientific Publishers, Jodhpur, India; 1994. [ISBN: 8172330839]
- 11. Sacilik K, Ozturk R, Keskin R. Some physical properties of hemp seed. Biosystem Engineering. 2003;86:191-198.
- Tunde-Akintunde TY, Akintunde BO. Some physical properties of a sesame seed. Biosystems Engineering. 2004;88(1):127-129.
- Altuntas E, Ozgoz H, Taser OF. Some physical properties of fenugreek (*Trigonella foenum graceum L*) seeds. Journal of Food Engineering. 2005;71:37-43.
- Divekar SP, Bisen RD, Patel K, Shahnee AK. Engineering properties of alphonso mango stone. International Journal of Agriculture and Environmental Research. 2016;2(5):1543-1558.
- Kaleemullah S, Gunasekar JJ. Moisturedependent physical properties of arecanut

- kernels. Biosystems. Engineering. 2002; 82(3):331–338.
- 16. Ehiem J, Simonyan K. Physical properties of wild mango fruit and nut. International Agrophysics. 2012;26:95-98.
- Mannan MA, Khan SAKU, Islam MR, Sirajul IM, Siddiqa A. A study on the physico-chemical characteristics of some mango varieties in Khulna region. Pakistan Journal of Biological Sciences. 2003;6(24): 2034-2039.
- Bora L, Singh AK, Singh CP. Characterization of mango (Mangifera
- indica L.) genotypes based on physiochemical quality attributes. Journal of Applied and Natural Sciences. 2017; 9(4):2199–2204. Abdualrahman AY. Physicochemical characteristics of different types of mango (*Mangifera indica* L.) fruits grown in drafur regions and its use in jam processing. Science International. 2013;1: 144-147.
- 19. Eke CNU, Asoegwu SN, Nwandikom GI. The physical properties of jack bean seed (*Canavalia ensiformis*). Agric. Eng. Int.: the CIGR Journal FP 07 014; 2007.

© 2019 Osadare et al.; This is an Open Access article distributed under the terms of the Creative Commons Attribution License (http://creativecommons.org/licenses/by/4.0), which permits unrestricted use, distribution, and reproduction in any medium, provided the original work is properly cited.

Peer-review history:
The peer review history for this paper can be accessed here:
http://www.sdiarticle3.com/review-history/49540